PRIMO

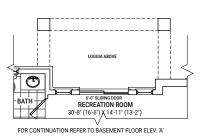
SNOWBIRD

LOT - 04 | ELEVATION A | 2,928 SQ.FT



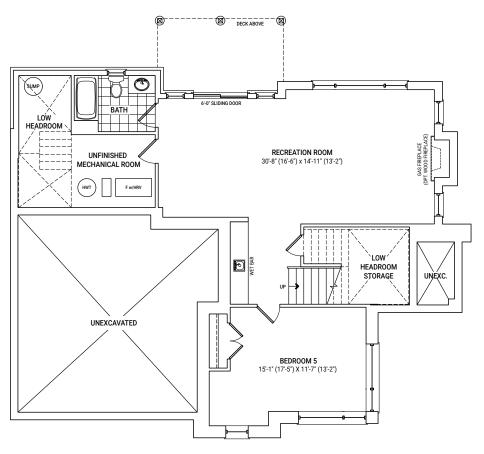
10

LOT - 04 | ELEVATION A 2,928 SQ.FT



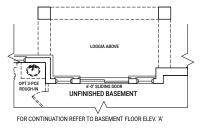
OPT. FINISHED BASEMENT PLAN

ELEVATION A W/ OPT. LOGGIA

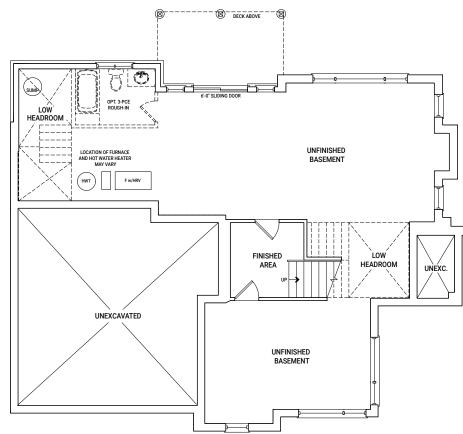


OPT. FINISHED BASEMENT PLAN ELEVATION A

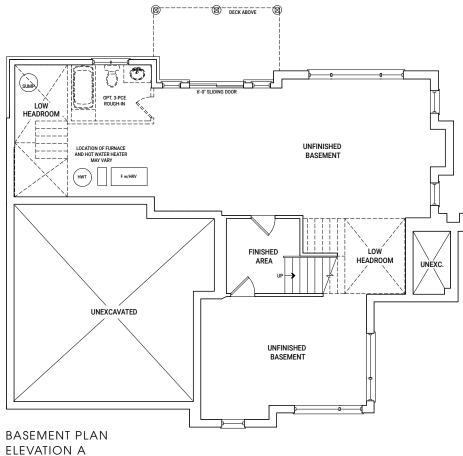
110

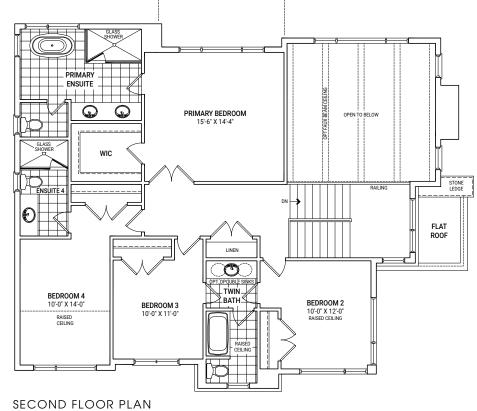


BASEMENT PLAN ELEVATION A W/ OPT. LOGGIA



Plan is not to scale and all illustrations are artist concept only. Dimensions, specifications, layouts and materials are approximate only and are subject to change without notice. Tile patterns may vary. Window size and location may vary. Actual usable floor space may vary from stated floor area. Bulkheads required for mechanical purposes such as kitchen and washroom exhausts and heating and cooling ducts have not been as indicated. Balcony location(s) and sizes vary per floor. Furniture and islands shown are displayed for illustration purposes only and are not included in the sale price. Suites





DECK BELOW

ELEVATION A

